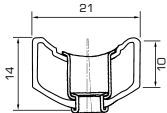
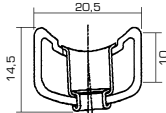
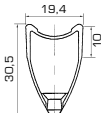





TUBULAR ROAD RIMS

Type		CLASSIC		PROFILED
Model		Reflex	GP4	CXP 30
Rim section				
Concepts		MAXTAL + SUP + CD + CERAMIC MAXTAL + SUP + CD MAXTAL + SUP + UB CONTROL	CD	SUP + UB Control
Recommendations For use		Road competition and training - Cyclospor	All types of road use	Road competition and training Cyclospor - Triathlon
Material		MAXTAL	6106	6106
Diam. of valve hole and valve height		Ø 6,5 mm h = 32 mm		Ø 6,5 mm h = 51 mm
Tubular tire section Recommended		20 - 22 mm	19 - 24 mm	18 - 22 mm
Eyelets		Double	Double	Profiled
Average weight in grams		375	480	540
Drilling		28.32.36	32.36	24.28.32.36
F i n i s h	Hard layer + Ceramic			
	Hard layer			
	Titanium			Titanium
	Blue	Blue		
	Silver	Silver		Silver
Length		12 mm	12 mm	16 mm
Spoke nipple Material		Nickel-plated brass or anodized aluminum	Nickel-plated brass or anodized aluminum	Nickel-plated brass or anodized aluminum
Spoke support diameter		610 mm	609 mm	584 mm